In-Position VISION HAWK SMART CAMERA Technologies



Vision HAWK: At a Glance

- Fully integrated with processor, lens and illumination
- · Easy connection to industrial control systems through Microscan Link
- · Storage for multiple jobs
- Integrated Ethernet TCP/IP and EtherNet/IP networking
- · Optional C-Mount Lens and Color Sensor models available



AutoVISION® Software (WVGA/WUXGA/SXGA Mono only): Provides a simple setup and runtime interface for solving basic to mid-range vision applications.



Visionscape® Software (SXGA Color standard; WVGA/ WUXGA/SXGA Mono optional): Enables scripting and other advanced programming capabilities.



Microscan Link: Allows visualization and management of tool values on external systems (PLC, PC, or HMI).



CloudLink: Displays linked tool values in a fullycustomizable web-based HMI on browser-enabled devices.

For more information on this product, visit www.microscan.com.

Vision HAWK: Capabilites





























- · Optical Character Recognition (OCR)
- Symbol Quality Verification and OCV
- · Dynamic part location
- · Assembly verification
- · Dimensional measurements

Plus Visionscape Option:

- · Image transformation and scaling
- · Precision calibration
- · Custom vision tools (scripting)
- · Program control functions
- 50+ machine vision tools

Flexible Industrial Vision System

The Vision HAWK is a flexible industrial smart camera that delivers powerful vision capabilities in a compact, easy-to-use package. Developed for vision users of all experience levels in a broad range of applications, the Vision HAWK features an intuitive vision interface, optional C-mount lens design, integrated lighting, simple plug and play connectivity and high resolution, optical zoom.

With the Vision HAWK, both integrators and endusers have a scalable, fully integrated vision solution to confidently solve any inspection, verification, or auto ID application.

Powerful Capabilities

Features a robust tool set to address a wide range of automation challenges using vision technology. Combined with patented liquid lens autofocus, the Vision HAWK can easily cover almost any vision or barcode application.

Advanced Optical System

High resolution, modular optical zoom system enables the Vision HAWK to inspect objects and labels at distances from 20 mm to 800 mm and beyond.

Fully Integrated

The Vision HAWK features on-board optically isolated I/O connections for trigger and results.

Scalable System

AutoVISION software allows easy expansion to more complex vision applications through migration to full Visionscape software.

Ease of Use

In addition to a compact size for flexible positioning, the Vision HAWK includes AutoVISION software with an intuitive interface, step-bystep guides, and a library of templates that allow easy set up and deployment.

Rugged Design

The Vision HAWK features a rugged industrial design with a cast alloy IP65/67 enclosure and M12 connectors. Integrated Ethernet protocols are included for high speed communication.

Application Examples Automotive

- · Assembly verification
- · Part identification

Packaging

- Label positioning
- · Contents verification

Electronics

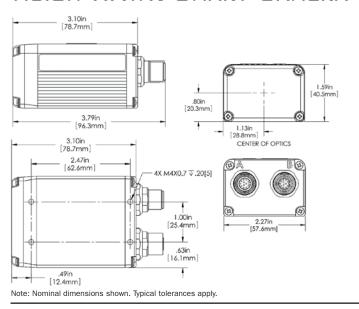
· Assembly verification and identification

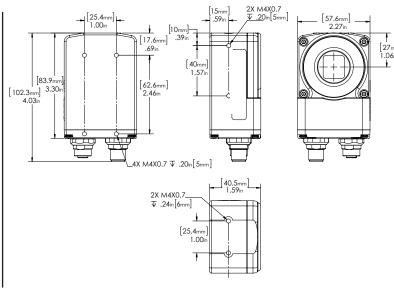
Semiconductors

· Packages and components



VISION HAWK SMART CAMERA SPECIFICATIONS AND OPTIONS





MECHANICAL (INTEGRATED OPTICS)

Height: 1.59" (40.5 mm) **Width:** 2.27" (57.6 mm) **Depth:** 3.79" (96.3 mm) **Weight:** 10 oz. (280 g)

MECHANICAL (C-MOUNT OPTICS)

Height: 4.03" (102.3 mm) Width: 2.27" (57.6 mm) Depth: 1.59" (40.5 mm) Weight: 11 oz. (320 g)

ENVIRONMENTAL

Enclosure: Die-cast aluminum, IP65/67 rated Operating Temperature: 0° to 50° C (32° to 122° F) Operating Temperature (SXGA): 0° to 45° C (32° to 113° F) Storage Temperature: -29° to 70° C (-20° to 158° F) Humidity: Up to 90% (non-condensing)

COMMUNICATION INTERFACE

Interface: RS-232, Ethernet TCP/IP and EtherNet/IP

CE MARK

General Immunity for Light Industry: EN 55024: 1998 ITE Immunity Standard Radiated and Conducted Emissions of ITE Equipment: EN 55022:98 ITE Disturbances

LIGHT SOURCE (INTEGRATED OPTICS)

Type: High output LEDs



SENSOR OPTIONS

Sensor: 1/3 inch

WVGA: CMOS, 752 by 480 pixels, up to 60 fps SXGA (Mono & Color): CCD, 1280 by 960 pixels,

up to 20 fps

WUXGA: 2/3 inch sensor, CMOS, 2048 by 1088 pixels, up to 48 fps (only available in C-mount configuration)

SHUTTER OPTIONS

WVGA: 25µs to 100ms (1/40,000 to 1/10), default = 400µs (1/2,500)

SXGA (Mono & Color): 6µs to 100ms (1/150,000 to 1/10), default = 666 μ s (1/1,500)

WUXGA: 25µs to 100ms (1/40,000 to 1/10), default = 400µs (1/2,500)

SYMBOLOGIES

2D Symbologies: Data Matrix (ECC 0-200), QR Code, Micro QR Code, Aztec Code, Dot Code Stacked Symbologies: PDF417, Micro PDF417, GS1 Databar (Composite & Stacked) Linear Barcodes: Code 39, Code 128, BC 412, 12 of 5, UPC/EAN, Codabar, Code 93, Pharmacode, PLANET, PostNet, Japanese Post, Australian Post, Royal Mail, Intelligent Mail, KIX

ELECTRICAL

WVGA Power Requirement: 5-28 VDC, 200 mV p-p max ripple, 135 mA at 24 VDC (typ.) SXGA (Mono & Color) Power Requirement: 5-28 VDC,

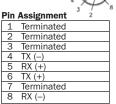
200 mV p-p max ripple, 170 mA at 24 VDC (typ.) WUXGA Power Requirement: 5-28 VDC, 200 mV p-p max ripple, 140 mA at 24 VDC (tvp.)

PIN ASSIGNMENTS **CONNECTOR A** M12 12-pin plug:

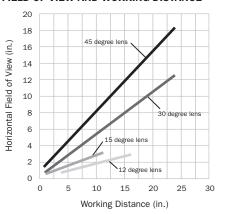


Pin Assignment Pin Assignment Host RxD Terminated Host TxD Terminated Power Terminated TX (-) Ground Trigger 5 RX (+) Input Common 6 TX (+) Terminated Default 8 RX (-) Input 1 Output 2 Output 2 Output 3

CONNECTOR B M12 8-pin socket:



INTEGRATED OPTIONS MODEL: FIELD OF VIEW AND WORKING DISTANCE



LASER LIGHT (INTEGRATED OPTICS)

Type: Laser diode

Output Wavelength: Red = 655 nm nominal;

White = 6500K nm (tvp.)

Output Common

Operating Life: 50,000 hours @ 25° C Safety Class: Class 1 visible laser

Complies with 21 CFR 1040.10 and 1040.11 except for deviations pursuant to Laser Notice No. 50, CLASS 1 LASER PRODUCT

IMAGING RATES

WVGA CMOS: up to 60 full frame images/second SXGA (Mono & Color): up to 20 full frame images/

WUXGA CMOS: up to 48 full frame images/second

INDICATORS

LEDS: Trigger, Pass, Fail, Mode, Power,

Network Activity, I/O

INTEGRATED OPTICS MODEL ONLY:

Green Flash: Good read Red X: Symbol locator

Input 1/Trigger: Bi-directional, optoisolated, 4.5-28V rated, (13 mA at 24 VDC) Outputs (1, 2 & 3): Bi-directional, optoisolated, 1–28V rated, (I $_{\mbox{\tiny CE}}$ <100 mA at 24 VDC, current limited by user)

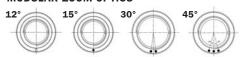
PROTOCOLS

Point-to-Point, Point-to-Point w/XON/XOFF, Ethernet TCP/IP, EtherNet/IP, PROFINET I/O

SOFTWARE OPTIONS

WVGA, SXGA (Mono), WUXGA: AutoVISION included, Visionscape and Verification/OCV upgrades available SXGA (Color): Visionscape included

INTEGRATED OPTIONS MODEL: **MODULAR ZOOM OPTICS**



ROHS/WEEE COMPLIANT SAFETY CERTIFICATIONS

CDRH, FCC, UL/cUL, CE, CB, BSMI (compliant)

ISO CERTIFICATION

Certified ISO 9001:2008 Quality Management System

@2015 Microscan Systems, Inc. SP072 I-FN-0314 Performance data is determined using high quality Grade A symbols per ISO/IEC 15415 and ISO/IEC 15416 in a 25° C environment. For application-specific results, testing should be performed with symbols used in the actual application. Microscan Applications Engineering is available to assist with evaluations. Results may vary depending on symbol quality. Warranty-For current warranty information on this product, please visit www.microscan.com/warranty.

MICROSCAN

Microscan Systems Inc.

Tel 425 226 5700 / 800 251 7711 Fax 425 226 8250

Microscan Europe

Tel 31 172 423360 / Fax 31 172 423366 Microscan Asia Pacific Tel 65 6846 1214 / Fax 65 6846 4641

www.microscan.com

Product Information: info@microscan.com Technical Support: helpdesk@microscan.com